Capital Markets Monthly Overview

March 2024





TABLE OF CONTENTS

EXECUTIVE SUMMARY

ASTANA INTERNATIONAL EXCHANGE

- Retail Investors & Trading Members
- AIX QAZAQ Index
- General Overview
- Equity Market
- Debt Market



EXECUTIVE SUMMARY

In March 2024, AIX experienced substantial growth, highlighted by a significant increase in market capitalization, AIX Qazaq Index level, and high equity trading volumes.

MARKET CAPITALISATION

AIX Market Capitalisation continues its growth since the beginning of the year and has reached its record value of \$72B



+15% Increase since the beginning of the year

+8% Increase in March 2024

AIX QAZAQ INDEX

In March 2024, the Index continued its growth and reached its record value of 1330



+9% Increase since the beginning of the year

+5% Increase in March 2024

EQUITY VOLUME TRADED

In the first quarter of 2024, the Equity Volume Traded on the AIX increased significantly, almost tripling the total of 2023, from \$130M to \$360M.



\$293M Equity Volume Traded in March 2024

ASTANA INTERNATIONAL EXCHANGE

Astana International Exchange (AIX) was established in 2017 as part of the Astana International Financial Centre (AIFC).

SHAREHOLDERS

○ AIFC

Shanghai Stock Exchange

🗘 Silk Road Fund

O NASDAQ

PRODUCTS

Equity (IPO/SPO, Pre-IPO, Regional Equity Market Segment, Junior Mining segment, "Belt & Road" segment)

) Debt

(public bonds, exempt bonds, wholesale bonds, Islamic bonds, green bonds)

Structured products (ETFs, ETNs)

ADVANTAGES

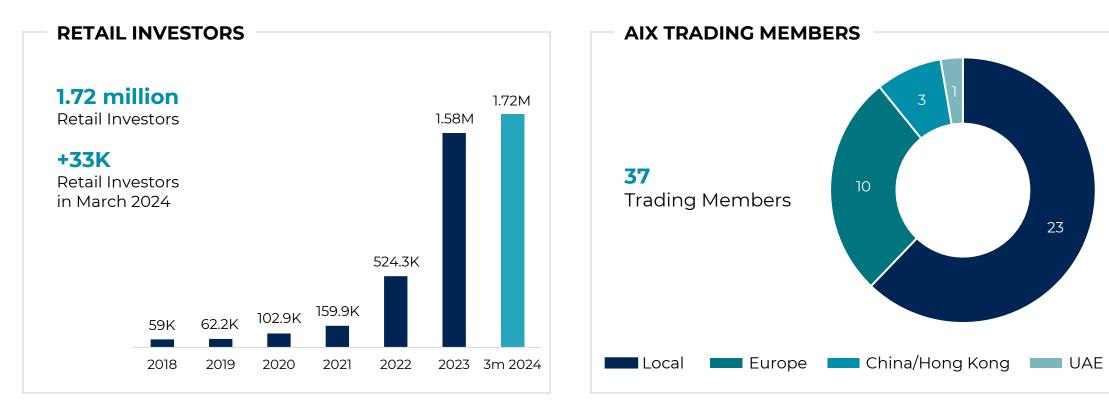
 Regulatory conditions familiar and comprehensible to foreign investors

World-class infrastructure

NASDAQ high-tech trading platform

RETAIL INVESTORS & TRADING MEMBERS

In March 2024, 33 thousand new retail investor accounts were created in the AIX and the total number of investor accounts constituted 1.72 million. Total number of AIX Trading Members remained the same.

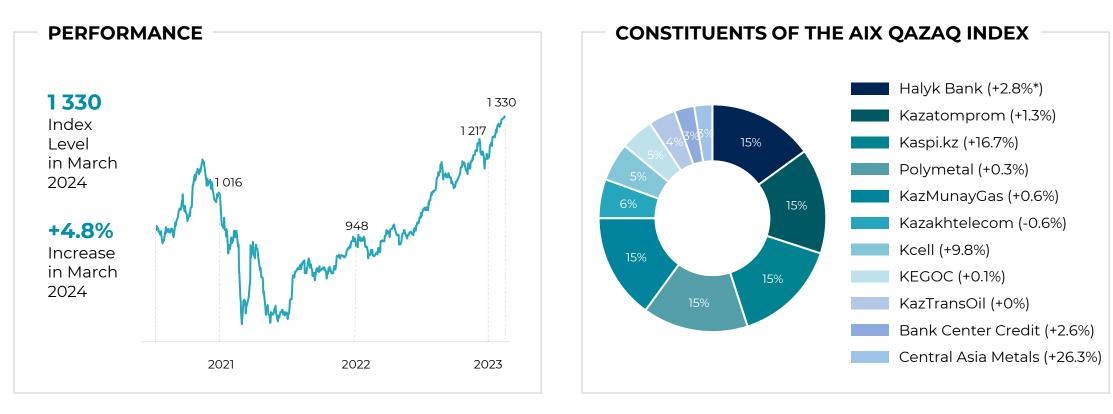


Retail Investors - individuals who invest their own money in the financial markets, as opposed to representing an organization or managing funds on behalf of others.

AIX Trading Members are allowed to trade financial instruments (stocks, bonds) on the AIX. They execute trades on behalf of their clients.

AIX QAZAQ INDEX

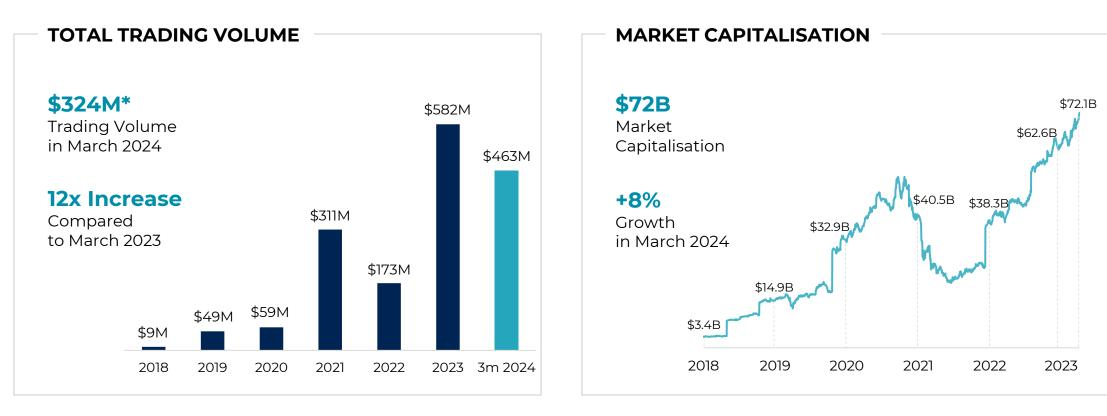
Launched in 2021, the AIX Qazaq Index is a market capitalisation-weighted index that is comprised of equity and GDR securities of Kazakhstani and Kazakhstan-linked companies traded on stock exchanges. In March 2024, the Index continued its growth and reached its record value of 1 330.



The performance of an index is a measure of how well the overall value of the index has changed over a given period. This performance is a key metric for assessing the health and direction of financial markets. Companies included in the Index are those registered in Kazakhstan, whose business income is generated partially or fully in Kazakhstan, or those with a substantial amount of operational activity in Kazakhstan.

GENERAL OVERVIEW

The total trading volume on the AIX in the first three months of 2024 nearly matched the entire previous year, amounting to \$463M compared to \$582M in 2023. The Market Capitalization continues its growth trend and increased to \$72B in March 2024.



Total trading volume is the sum of all shares or contracts traded on a stock exchange. High trading volume generally indicates higher market liquidity, making it easier for traders to buy or sell securities. Market Capitalisation provides an overview of the overall value and size of the equity market represented by the exchange.

EQUITY MARKET OVERVIEW

In the first quarter of 2024, the Equity Volume Traded on the AIX increased significantly, almost tripling the total of 2023, from \$130M to \$360M.

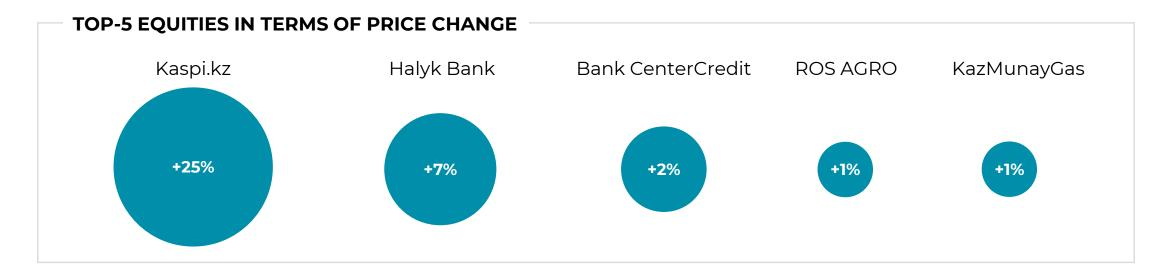


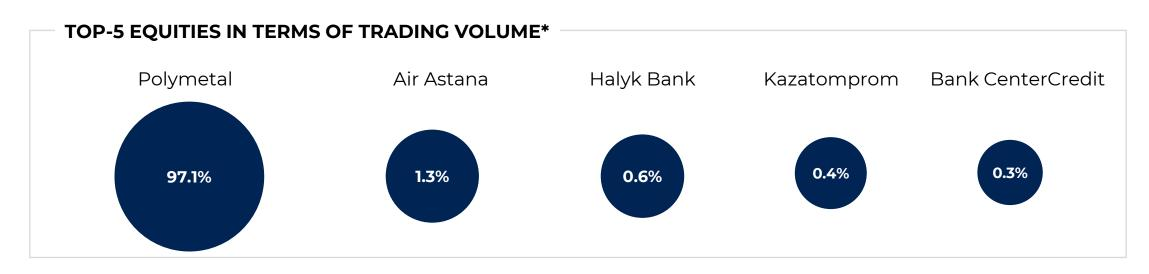
The number of equity listings contributes to market liquidity. A higher number of listed companies often results in a more liquid market, making it easier for investors to buy and sell shares without significant price impact.



Equity Volume Traded - the total number of shares of a company's stock that are bought and sold on a stock exchange within a specific period.

TOP-5 EQUITIES

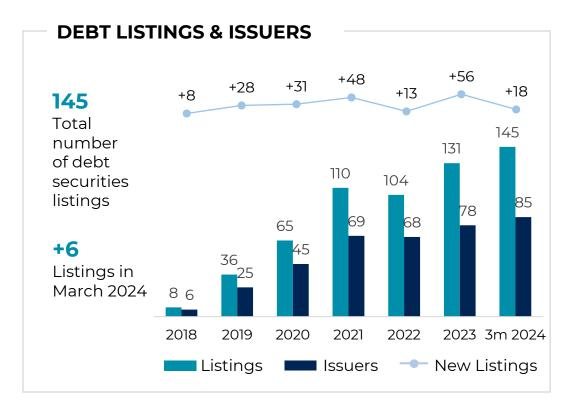




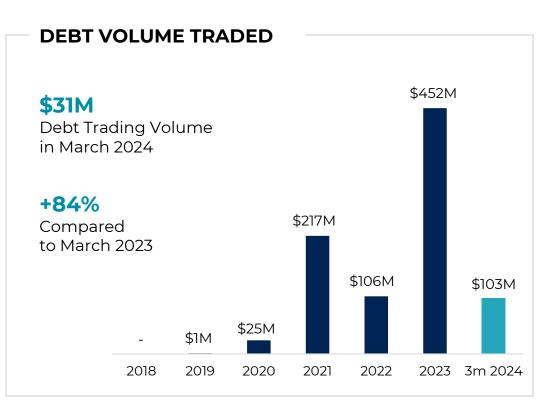
*Share of the Total Trading Volume (shares + GDR)

DEBT MARKET OVERVIEW

In March 2024, both the number of debt listings and the number of issuers on the AIX experienced growth with 6 new listings and 1 new issuer. Debt Volume Traded on the AIX reached \$31M marking 84% increase over the \$17 million traded in the same period of the previous year.



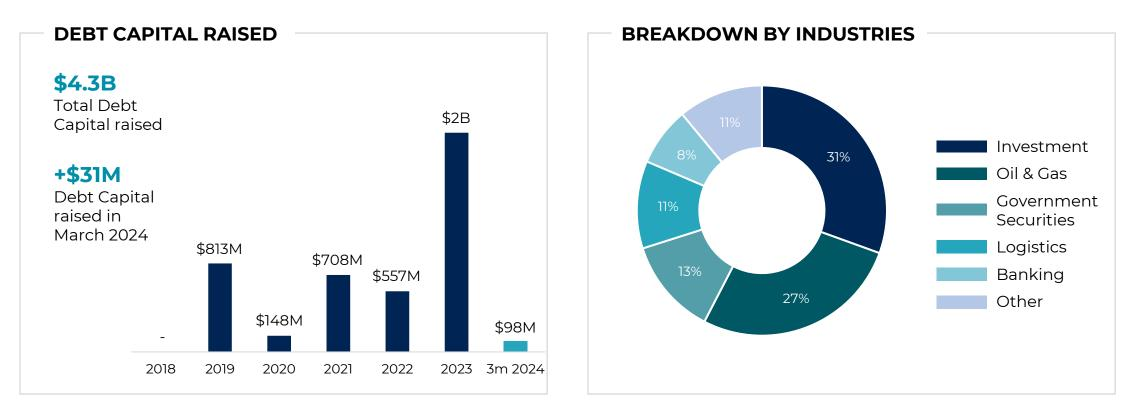
A higher number of listed debt securities often results in a more liquid market, making it easier for investors to buy and sell shares without significant price impact.



Debt Volume Traded - the total amount of debt securities, that are bought and sold in the financial markets during a specific period. This metric reflects the level of activity and liquidity in the debt market.

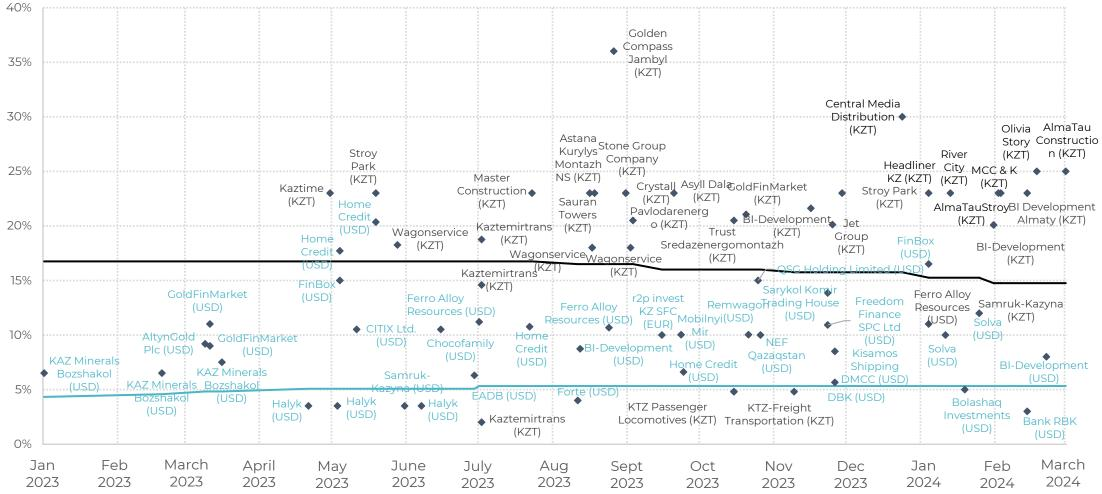
DEBT CAPITAL RAISED

Debt capital raised on the AIX increased by \$31M totaling \$4.3B. The distribution of investments across industries remained unchanged, with the Investment, Oil & Gas and Government Securities sectors retaining their lead.



Debt Capital Raised - the funds a company accumulates by issuing debt securities, such as bonds or loans, to investors or lenders. A breakdown of debt listings on a stock exchange by industry provides insights into the composition of the listed companies and the diversity of economic sectors represented.

YIELDS OF CORPORATE BONDS ISSUED IN 2023-2024



USD/EUR denominated Bonds

— US Federal Funds Effective Rate*

KZT denominated Bonds

----- Base Rate of the National Bank of the Republic of Kazakhstan

DISCLAIMER

This information does not constitute an investment recommendation.

The data in this material is believed to be correct at the time of publication but cannot be guaranteed.

Please note that the findings and conclusions that the material delivers are based on information gathered in good faith from both primary and secondary sources, the accuracy of which the AIFC Authority is not always in a position to guarantee.

The findings, interpretations and conclusions expressed in this material do not necessarily reflect the views of the AIFC Authority. As such, the information presented is intended to provide general information only.

The AIFC Authority makes no representations or warranties of any kind, express or implied about the completeness, accuracy, reliability or suitability of this material for your purposes.

REPORT AUTHORS

AIFC Authority

- Altair Bekturov Director, Data Analytics Department
- Timur Karimsakov Senior Manager, Data Analytics Department

AIX

O Bakhtiyar Abilkassym Associate, Reporting Department

CONTACT INFORMATION

- ♀ Website: www.aifc.kz
- AIX: Markets@aix.kz
- Enquiries: DataAnalytics@aifc.kz

